STANDARD MATERIALS AND CONSTRUCTION

FRAME: 12-GA (.081" nominal) extruded aluminum. Hat channel, on

four (4) sides, with reinforcing bosses and groove inserts for

silicone seals. 5" deep.

BLADE: 12-GA (.081" nominal) extruded aluminum. Single unit

airfoil design, with the pin-lock an integral section within the blade core. 6" wide (4" and 5" wide available).

SHAFTS: 1/2" dia. extruded aluminum, pin-lock design interlocking into

blade section.

BEARINGS: "Double-Sealed" type with celcon inner bearing on axle

riding in polycarbonate outer bearing inserted in frame so that outer bearing cannot rotate. Axle bearings to be designed for no metal-to-metal or metal-to-bearing riding surfaces. Interconnecting linkage to have celcon bearings

to eliminate friction in linkage.

SEALS: Extruded silicone rubber seal. Stainless steel spring jamb

seals. Fit into dovetail-shaped slots on both frames and

blades.

LINKAGE: In jamb. Aluminum crank-arm permanently locked to

blade shaft by two stainless steel fasteners. Crank-arm contains a $\frac{1}{2}$ " dia., machined steel trunnion riding in a celcon bearing. A plated steel $\frac{1}{4}$ - 20 set screw with locking patch ties the pivot to the $\frac{5}{16}$ " dia. aluminum linkage rod.

Linkage of each damper is individually adjusted.

FINISH: Mill.

OPTIONS

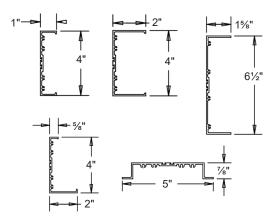
Hand Quadrants
120V, 24V Electric, or Pneumatic Actuators
Jackshafting
Auxiliary Switch
Explosion Proof Housing

NOTES

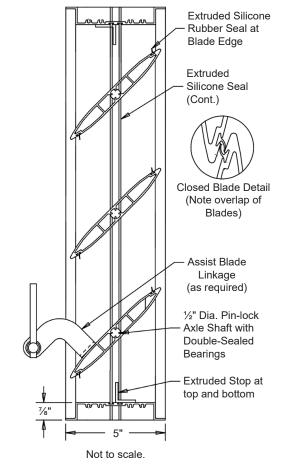
- 1. Nominal deductions will be made to the opening size given.
- 2. Please specify whether opposed or parallel blade orientation is required.
- 3. Approximate shipping weight is 5.5 lbs./sq.ft.

DAMPER SIZES

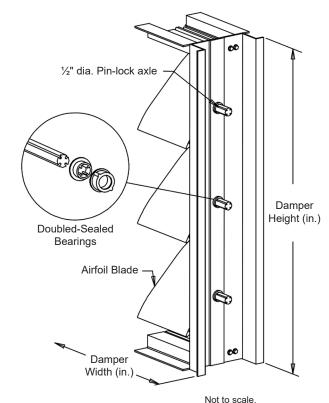
DAI'II LIK SIZLS		
Model	Min Panel	Max Single Panel
Parallel	6"W x 61/4"H	60"W x 96"H
Opposed	6"W x 61/4"H	60"W x 96"H



Optional Frames Available



Page 1





STANDARD MATERIALS AND CONSTRUCTION

FRAME: 12-GA (.081" nominal) extruded aluminum. Hat channel, on

four (4) sides, with reinforcing bosses and groove inserts for

silicone seals. 5" deep.

BLADE: 12-GA (.081" nominal) extruded aluminum. Single unit airfoil design, with the pin-lock an integral section within

the blade core. 6" wide (4" and 5" wide available).

SHAFTS: 1/2" dia. extruded aluminum, pin-lock design interlocking into

blade section

BEARINGS: "Double-Sealed" type with celcon inner bearing on axle

riding in polycarbonate outer bearing inserted in frame so that outer bearing cannot rotate. Axle bearings to be designed for no metal-to-metal or metal-to-bearing riding surfaces. Interconnecting linkage to have celcon bearings

to eliminate friction in linkage.

SEALS: Extruded silicone rubber seal. Stainless steel spring jamb seals. Fit into dovetail-shaped slots on both frames and

blades

LINKAGE: In jamb. Aluminum crank-arm permanently locked to

blade shaft by two stainless steel fasteners. Crank-arm contains a 1/2" dia., machined steel trunnion riding in a celcon bearing. A plated steel 1/4 - 20 set screw with locking patch ties the pivot to the 5/16" dia. aluminum linkage rod.

Linkage of each damper is individually adjusted.

FINISH: Mill.

OPTIONS

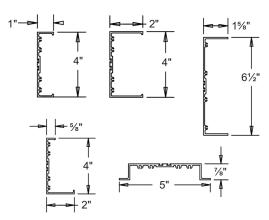
Hand Quadrants 120V, 24V Electric, or Pneumatic Actuators Jackshafting Auxiliary Switch **Explosion Proof Housing**

NOTES

- 1. Nominal deductions will be made to the opening size given.
- 2. Please specify whether opposed or parallel blade orientation is required.
- 3. Approximate shipping weight is 5.5 lbs./sq.ft.

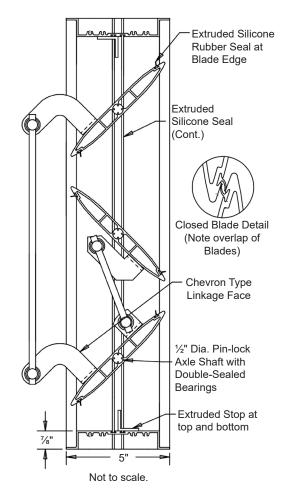
DAMPER SIZES

Model	Min Panel	Max Single Panel
Parallel	6"W x 61/4"H	60"W x 96"H
Opposed	6"W x 61/4"H	60"W x 96"H

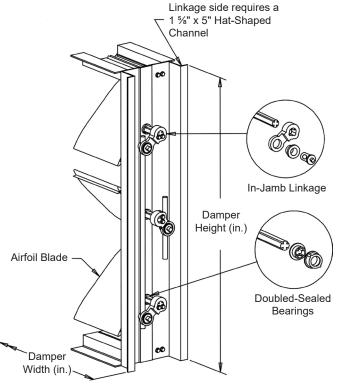


Optional Frames Available





Page 2



Not to scale.